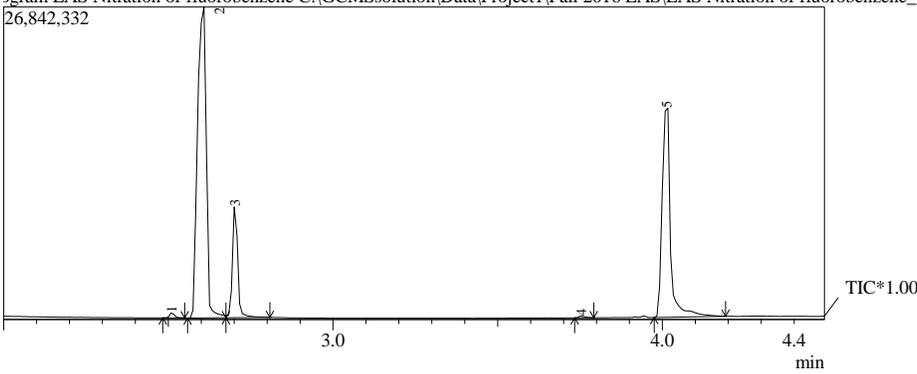


Sample Information

EAS Nitration of fluorobenzene 1 C:\GCMSsolution\Data\Project1\Fall 2016 EAS\Nitration-fluorobenzene.qgm C:\GCMSsolution

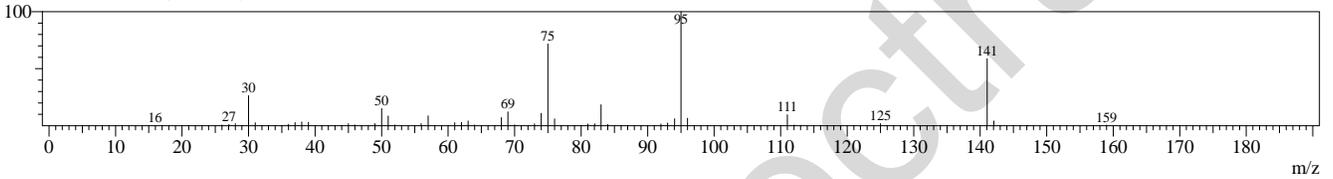
Peak Report TIC

Peak#	R.Time	Area	Area%
1	2.510	454609	0.49
2	2.605	49435516	53.48
3	2.702	10697141	11.57
4	3.753	201435	0.22
5	4.013	31655235	34.24
		92443936	100.00



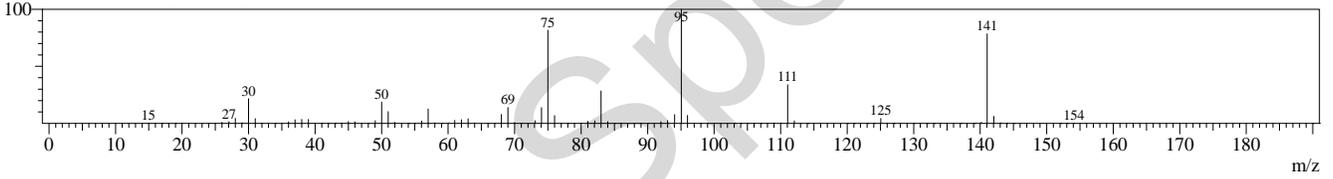
Spectrum

Peak#1 R.Time:2.5(Scan#:62) MassPeaks:78



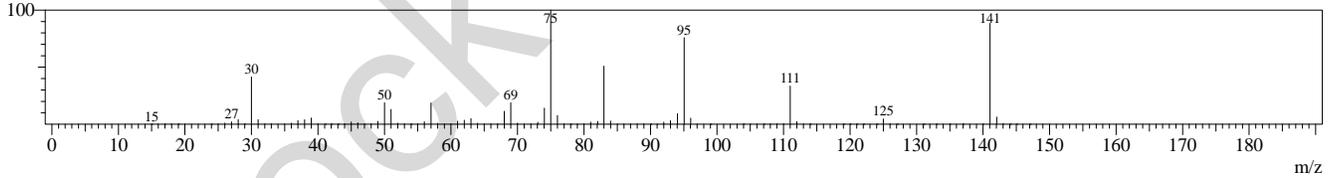
Spectrum

Peak#2 R.Time:2.6(Scan#:74) MassPeaks:117



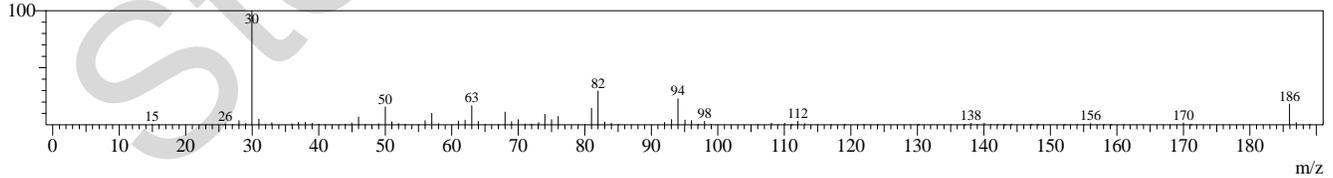
Spectrum

Peak#3 R.Time:2.7(Scan#:85) MassPeaks:113



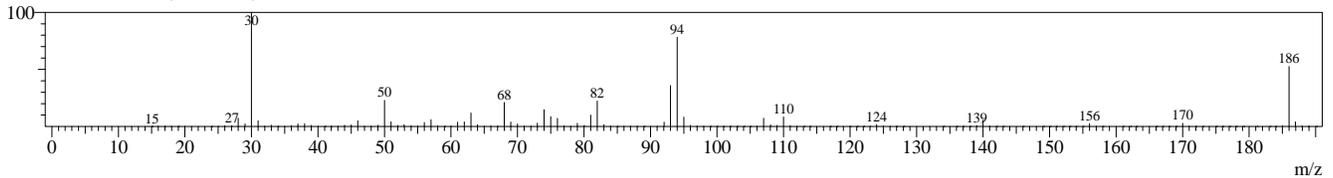
Spectrum

Peak#4 R.Time:3.8(Scan#:211) MassPeaks:103



Spectrum

Peak#5 R.Time:4.0(Scan#:242) MassPeaks:171



m/z